A Diplodocid Sauropod Survivor from the Early Cretaceous of South America



Pablo A. Gallina^{1,2}*, Sebastián Apesteguía^{1,2}, Alejandro Haluza³, Juan I. Canale^{1,3}

1 CONICET, Buenos Aires, Argentina, 2 Fundación de Historia Natural Félix de Azara, Universidad Maimónides, Buenos Aires, Argentina, 3 Museo Paleontológico Ernesto Bachmann, Villa El Chocón, Neuquén, Argentina

Abstract

Diplodocids are by far the most emblematic sauropod dinosaurs. They are part of Diplodocoidea, a vast clade whose other members are well-known from Jurassic and Cretaceous strata in Africa, Europe, North and South America. However, Diplodocids were never certainly recognized from the Cretaceous or in any other southern land mass besides Africa. Here we report a new sauropod, *Leikupal laticauda* gen. et sp. nov., from the early Lower Cretaceous (Bajada Colorada Formation) of Neuquén Province, Patagonia, Argentina. This taxon differs from any other sauropod by the presence of anterior caudal transverse process extremely developed with lateroventral expansions reinforced by robust dorsal and ventral bars, very robust centroprezygapophyseal lamina in anterior caudal vertebra and paired pneumatic fossae on the postzygapophyses in anterior-most caudal vertebra. The phylogenetic analyses support its position not only within Diplodocidae but also as a member of Diplodocinae, clustering together with the African form *Tornieria*, pushing the origin of Diplodocoidea to the Middle Jurassic or even earlier. The new discovery represents the first record of a diplodocid for South America and the stratigraphically youngest record of this clade anywhere.

Citation: Gallina PA, Apesteguía S, Haluza A, Canale JI (2014) A Diplodocid Sauropod Survivor from the Early Cretaceous of South America. PLoS ONE 9(5): e97128. doi:10.1371/journal.pone.0097128

Editor: Andrew A. Farke, Raymond M. Alf Museum of Paleontology, United States of America

Received January 21, 2014; Accepted April 11, 2014; Published May 14, 2014

Copyright: © 2014 Gallina et al. This is an open-access article distributed under the terms of the Creative Commons Attribution License, which permits unrestricted use, distribution, and reproduction in any medium, provided the original author and source are credited.

Funding: This research was supported by a grant from Consejo Nacional de Investigaciones Científicas y Técnicas PIP 114 201101 00314 to S. Apesteguía (http:// www.conicet.gov.ar/) and The Jurassic Foundation. The funders had no role in study design, data collection and analysis, decision to publish, or preparation of the manuscript.

Competing Interests: The authors have declared that no competing interests exist.

* E-mail: pablogallina@gmail.com

Introduction

As Tyrannosaurus rex is for theropods, Diplodocus [1-4] and Apatosaurus [5-8] are by far the most emblematic sauropod dinosaurs. They are known from nearly complete skeletons found during the late 19th and early 20th centuries in North America. Both genera can be easily recognized, with their large bodies capped by extremely long necks and tails. Both genera bear elongated and biconvex distal caudal vertebrae, and anteroposteriorly extended skulls with narrow teeth restricted to the distal snout [9]. These taxa are members of the Diplodocidae, a family recorded in Late Jurassic strata from North America, Europe, and Africa [10]. Diplodocids are part of the Diplodocoidea, a vast clade whose other members (e.g., Rebbachisauridae and Dicraeosauridae) are well-known from Jurassic and Cretaceous strata in Africa, Europe, North and South America. Diplodocids were not recorded from any other southern land mass besides Africa, although their occurrence in South America was potentially expected [10,11].

Until now, the lack of reliable evidence for the survival of Diplodocidae after the Jurassic/Cretaceous boundary [12] led authors to propose an extinction event for the group at that time [13,14]. However, this absence has also been potentially attributed to taphonomic or sampling biases driven by worldwide sea level changes registered for the early Lower Cretaceous [15–17].

Here, we report a new sauropod dinosaur from the early Lower Cretaceous of Neuquén Province, Patagonia, Argentina. This discovery represents the first record of a diplodocid for South America and the youngest record of Diplodocidae in the world. Furthermore, the presence of a diplodocid in Argentina augments the list of sauropod clades for this country, now including not only basal eusauropods but also all neosauropod clades, both basal and derived forms of Macronaria, as well as both basal and derived forms of Diplodocoidea, thus turning the area into an extremely rich portrait of sauropod evolution [18–20].

Methods

Nomenclatural Acts

The electronic edition of this article conforms to the requirements of the amended International Code of Zoological Nomenclature, and hence the new names contained herein are available under that Code from the electronic edition of this article. This published work and the nomenclatural acts it contains have been registered in ZooBank, the online registration system for the ICZN. The ZooBank LSIDs (Life Science Identifiers) can be resolved and the associated information viewed through any standard web browser by appending the LSID to the prefix "http://zoobank. org/". The LSID for this publication is: urn:lsid:zoobank.org:pub: EDBAE559-EDE4-4262-A972-95CFC5C6B2DD. The electronic edition of this work was published in a journal with an ISSN, and has been archived and is available from the following digital repositories: PubMed Central, LOCKSS.

Phylogenetic analysis

The data matrices used are based on previously published neosauropod phylogenies which focused on Diplodocoidea [21] and Diplodocidae [22] relationships, with the addition of this new taxon. Two vertebral characters were added to both datasets, resulting in a data matrix of 191 characters and 27 taxa (Dataset S1), and 236 characters and 14 taxa (Dataset S2), respectively (Text S1). The datasets were analyzed using TNT v.1.1 [23], with a heuristic search of 1,000 replicates of Wagner trees followed by TBR (tree bisection-reconnection) branch swapping. Bremer support [24] and bootstrap resampling were used to evaluate the robustness of the nodes of the most parsimonious trees in both analyses.

Specimen and repository information

The fossil quarry comprises an approximately 30 m² area (Figure S1) which includes numerous intermixed specimens of different dinosaur clades organized in multiple fossiliferous levels. Only bones from two different sauropod groups are present in the fossiliferous site: Diplodocidae and Dicraeosauridae. Though the remains from both clades are mostly disarticulated and mixed, only those bones with undoubted diplodocid features are described here. This was made not only based on the general anatomy but also after a comparison between skeletal elements from equivalent anatomical positions in both clades. Doubtful or ambiguous materials were not included in this description. The specimens are housed at the Museo Municipal "Ernesto Bachmann", Villa El Chocón, Neuquén province, under the collection number MMCH-Pv 63-1/8. All necessary permits were obtained for the described study, which complied with all relevant regulations. Secretaría Cultura Neuquén provided research permits for fieldwork and laboratory studies (Exp. 4040-002693/2009, Dict. 63/09).

Results

Systematic Paleontology

Dinosauria Owen, 1842 Saurischia Seeley, 1888 Sauropoda Marsh, 1878 Diplodocoidea Marsh, 1884 Flagellicaudata Harris & Dodson, 2004 Diplodocidae Marsh, 1884 Diplodocinae Marsh, 1884; Janensch, 1929 Leinkupal laticauda gen. et sp. nov. urn:lsid:zoobank.org;act;C0C69F2B-D85C-4E20-BB8D-

FE81C1CCAD7D

Etymology. From *lein*, vanishing, and *kupal*, family. These are Mapudungun words, the language of the Mapuche Native American nation that inhabits northwestern Patagonia. The terms refer to the record of the last known representative of the family Diplodocidae. Meanwhile, *lati*, from *latus*, wide, and *cauda*, tail, in Latin words, refer to the broad tail evidenced by the lateral extension of the transverse processes in proximal caudal vertebrae.

Holotype. MMCH-Pv 63-1 (Musco Municipal "Ernesto Bachmann," Villa El Chocón, Neuquén,), includes one anterior caudal vertebra (Caudal 7, see Description and comparisons below).

Paratype. Two anterior cervical vertebrae (MMCH-Pv 63-2/3), one posterior cervical vertebra (MMCH-Pv 63-4), one anterior dorsal vertebra (MMCH-Pv 63-5), one anterior caudal vertebra (MMCH-Pv 63-6) and two mid-caudal vertebrae (MMCH-Pv 63-7/8).

Horizon and locality. The remains were found in outcrops of the Bajada Colorada Formation (Neuquén Basin), at its type locality 40 km south of Picún Leufú town on the national route 237, in southeastern Neuquén Province, Patagonia, Argentina. This unit is composed of red and greenish-brown, fine to coarse grained conglomerates and sandstones with well developed bands of light brown siltstones and reddish claystones. The unit is mostly dominated by a fluvial regime, and the paleoenviroment resembles braided river systems where well-preserved channels with cross stratification and paleosols are present [25,26]. The fossiliferous locality also provided abundant remains of a dicraeosaurid sauropod and a diverse record of theropods, represented mainly by teeth and some bones, corresponding to basal tetanurans, possible deinonychosaurians, and possible abelisauroids.

Age. Seismological, surface geological, and biostratigraphical studies confirm an Early Cretaceous age (late Berriasian–Valanginian) of this formation [25,27]. The Bajada Colorada Formation is considered a continental red bed unit, which conformably overlies the marine Picún Leufú Formation (Tithonian–early Berriasian) and is unconformably covered by the marine Agrio Formation (late Valanginian– late Hauterivian) [18,25].

Diagnosis. A derived diplodocid diagnosed by the following autapomorphic traits: anterior caudal transverse process extremely developed (about equal or wider to centrum width) with lateroventral expansions reinforced by robust dorsal and ventral bars; very robust centroprezygapophyseal lamina in anterior caudal vertebra; paired pneumatic fossae located on the base of the postzygapophysis, opposite to the articular side, in anteriormost caudal vertebra.

Description and comparisons

Cervical and dorsal vertebrae. Although incomplete, three cervical vertebrae and one dorsal vertebra are preserved (Figure 1). All of them lack partially or totally one of their lateral faces. Proportionally, these vertebrae resemble the sixth, eighth, and eleventh cervical vertebrae of *Apatosaurus* [8] and the second dorsal vertebra of *Diplodocus* [3]. The anterior-most vertebra (C6) is nearly complete, except for the tip of the neural spine and the partially damaged right lateral face. The other three vertebrae (C8, C11 and D2) are only partly preserved.

The centrum length varies from two times to three times the cotyle height in the first three elements, decreasing to one and a half in the anterior dorsal (Table S1). All centra are slightly compressed in the lateromedial direction, and they show well-developed lateral pneumatic fossae on their lateral faces; however, poor preservation obscures the complexity of the pneumatization. Only in C6 does the single anterior pneumatic fossae bifurcate posteriorly, differing from the more complex configuration present in *Diplodocus* [3]. Conversely, the other cervical vertebrae preserve a unique lateral fossa that is widely extended in C8 and C11. In D2, the lateral pneumatic fossa is restricted to the anterior half of the centrum. Ventrally, a longitudinal sulcus is well-developed in the preserved C6 and C8 centra, as in all diplodocids [10].

The neural arches are taller than the centra in all preserved elements, although this ratio increases along the sequence. In C6, the neural canal is markedly high and resembles a Romanesque arch with a semicircular dorsal edge. In contrast, the other cervical vertebrae show circular neural canals, also present in *Diplodocus* [3]. The spinoprezygapophyseal lamina (sprl) in C6 seems to be interrupted at the base of the prezygapophysis, as in *Kaatedocus* [22] and other diplodocines. An incipient bifurcated neural spine occurs in C6, which is clearly defined in the rest of the cervical vertebrae. Although slightly developed on C6, a well-marked

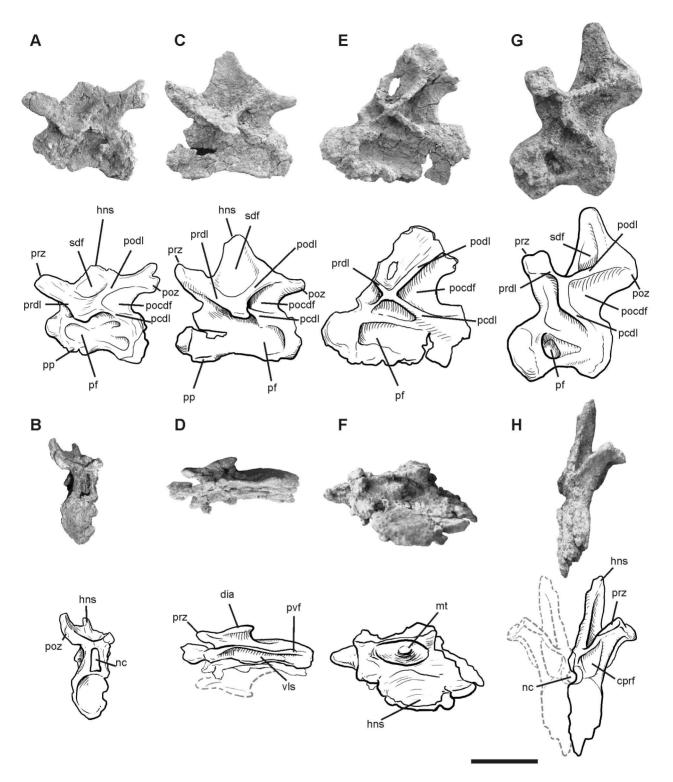


Figure 1. Photographs and half-tone drawings of the cervical and dorsal vertebrae of *Leinkupal laticauda*, **gen. n. sp. n. (MMCH-Pv 63).** Cervical 6? in (A) lateral and (B) posterior views. Cervical 8? in (C) lateral and (D) ventral views. Cervical 11? in (E) lateral and (F) dorsal views (reversed). Dorsal 2? in (G) lateral and (H) anterior views (reversed). Abbreviations: cprf, centroprezygapophyseal fossa; dia, diapophysis; hns, hemi neural spine; mt, median tubercle; nc, neural canal; pcdl, posterior centrodiapophyseal lamina; pf, pneumatic fossa; pocdf, postzygapophyseal centrodiapophyseal fossa; podl, postzygodiapophyseal lamina; poz, postzygapophysis; pp, parapophyses; prdl, prezygodiapophyseal lamina; prz, prezygapophysis; pvf, posteroventral flanges; sdf, spinodiapophyseal fossa. Scale bar equals 10 cm. doi:10.1371/journal.pone.0097128.g001

missing.

Α

В

median tubercle occurs on the dorsal face between the bifid neural

Laterally, prezygodiapophyseal (prdl) and postzygodiapophyseal (podl) laminae, as well as the spinodiapophyseal fossa (sdf) above

them, are well developed in the preserved vertebrae. Posterior

centrodiapophyseal laminae (pcdl) are also well developed and

ventrally frame the triangular and deep postzygapophyseal

centrodiapophyseal fossa (pocdf). On the other hand, the anterior

caudal vertebrae (Figure 3) are preserved. Based on the great size

of the centrum and the dorsoventral extension of the transverse

processes, the anterior-most element may correspond to the first or

the second caudal vertebra (Ca1-2). The following element is

assigned as the seventh caudal (Ca7), which preserves laterally elongated transverse processes with ends pointing ventrally as

observed in other diplodocids [3,28,11]. The anterior mid-caudal,

tentatively assigned as the twelfth (Ca12) is incomplete, laterally

compressed, but conserves well-defined diapophyseal laminae and

fossae. Conversely, the posterior mid-caudal (tentatively assigned

as Ca20) is nearly complete, with both centrum and neural arch

well preserved, excepted for the right prezygapophysis, which is

Ca1-2 and Ca7, and more extended in Ca20. By contrast, Ca1-2,

С

D

ากร

prsl

prsl

prz

nrd

spol

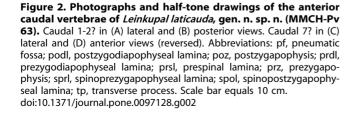
poz

bod

The centra are somewhat procoelous, anteroposteriorly short in

centrodiapophyseal lamina (acdl) is reduced in all elements. **Caudal vertebrae.** Two anterior (Figure 2) and two mid-

spine of C11, as in Apatosaurus [8] and Diplodocus [3].



Ca12 and Ca20 centra have subcircular perimeters nearly equally tall as wide, Ca7 is dorsoventrally low. The ventral faces of anterior elements are smooth, without longitudinal keels. In Ca20 a broad, ventral longitudinal concavity is developed as in other diplodocids, such as *Supersaurus* [29,30], *Tornieria, Diplodocus* and *Barosaurus* [31]. Well-developed ovoidal lateral pneumatic fossae persist in Ca20. At present, the extension of lateral pneumatic fossae into middle caudal centra is potentially restricted to diplodocids.

The neural arches are nearly complete in the preserved elements, except for the neural spines in Ca1-2 and the summit of the neural spine in Ca7. The transverse processes are laminar and wing-like in Ca1-2, becoming a reinforced structure and lateroventrally extended (about equal to centrum width) in Ca7. The extreme development of the transverse process in Ca7 of Leinkupal is considered an autapomorphy. Prezygapophyses are ovoidal and flat, reduced in Ca1-2, and more conspicuous in the other caudal vertebrae. The prespinal lamina is restricted to the dorsal part of preserved neural spines in Ca1-2 and Ca7. Very robust centroprezygapophyseal laminae are developed in Ca1-2 and Ca7, a condition not present in other sauropods. A paired pneumatic fossae located on the base of the postzygapophysis in Ca 1-2 is also recognized as an autapomorphy of this taxon. Thick and well-developed diapophyseal laminae occur in Ca7 and Ca12, as in most diplodocids [10,22]. The spinoprezygapophyseal lamina (sprl) and the spinopostzygapophyseal lamina contact each other at the mid-length of the neural spine in Ca7, as in most diplodocids [10].

Phylogenetic analysis

Two different analyses were carried out in order to establish the phylogenetic position of *Leinkupal laticauda* among diplodocoids. In the first analysis we included the taxon in a published Diplodocoidea data matrix [21]. It resulted in 156 equally most parsimonious trees of 344 steps (CI = 0.605, RI = 0.770). A strict consensus tree (Figure 4A) recovers *Leinkupal laticauda* deeply nested within Diplodocidae, as the sister taxon of the African *Tornieria*, and the North American *Barosaurus* and *Diplodocus*.

After these results relating Leinkupal to diplodocids, we included Leinkupal in a different published data matrix [22], performed in order to resolve the relationships within Diplodocidae. In this second analysis, one most parsimonious tree of 371 steps (CI = 0.674, RI = 0.615) was recovered (Figure 4B). The tree recovers Leinkupal laticauda as the sister taxon to Tornieria and as a member of Diplodocinae (taxa more closely related to Diplodocus than to Apatosaurus [32]). A list of synapomorphies supporting the principal nodes of the trees from both analyses is given in Text S2. Bremer and bootstrap support values are shown in Figure 4. Derived characters shared by the new taxon with other diplodocines include: bifurcation of neural spines present on middle cervicals (97.2), absence of paired pneumatic fossae on ventral surface in anterior cervicals (102.0), spinoprezygapophyseal lamina reduced to ridge or totally interrupted in the middle (at base of prezygapohysis) in anterior and mid-cervicals (103.1), midand posterior cervical centra with longitudinal flanges in the lateroventral edge on the posterior part of the centrum (113.1), large coels in anterior caudal centra (173.1), and a ventral longitudinal hollow in anterior and mid-caudal centra (185.1).

Discussion

The Diplodocidae, originally known from North America, were later discovered in Late Jurassic and possibly earliest Cretaceous sites from Europe (i.e., Spain, Portugal and Georgia) [21,33].

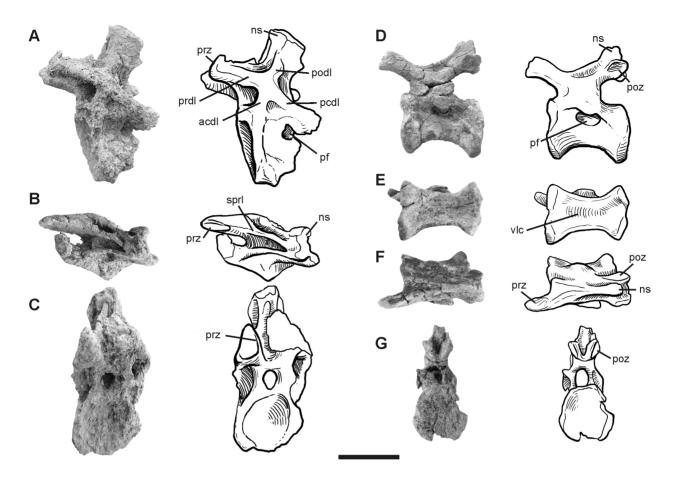


Figure 3. Photographs and half-tone drawings of the mid caudal vertebrae of *Leinkupal laticauda*, gen. n. sp. n. (MMCH-Pv 63). Caudal 12? in (A) lateral, (B) dorsal and (C) anterior views (reversed). Caudal 20? in (D) lateral, (E) ventral, (F) dorsal and (G) posterior views. Abbreviations: acdl, anterior centrodiapophyseal lamina; ns, neural spine; pcdl, posterior centrodiapophyseal lamina; pf, pneumatic fossa; podl, postzygodiapophyseal lamina; poz, postzygapophysis; prdl, prezygodiapophyseal lamina; prz, prezygapophysis; sprl, spinoprezygapophyseal lamina; vlc, ventral longitudinal concavity. Scale bar equals 10 cm. doi:10.1371/journal.pone.0097128.q003

Tentative reports from Asia [34] were later suggested to be nondiplodocid [12]. For Gondwanan landmasses, only the Upper Jurassic of Tendaguru beds of Tanzania produced remains of this family, known today as *Tornieria africana* [35]. That taxon represented up to now the only known Gondwanan diplodocid, but Remes [11] in his revision of the African material declared that it was expected to find other diplodocids in the Upper Jurassic of both South America and Africa. Surprisingly, the materials of *Leinkupal laticauda* appeared not in Jurassic but in Early Cretaceous strata from South America, demonstrating an extended survival of the lineage as compared to previous knowledge.

Leinkupal is the second confirmed diplodocid for Gondwana and the first for South America. Although the other clades of Diplodocoidea were already recorded in South America (i.e., Rebbachisauridae, Dicraeosauridae), the occurrence of Diplodocidae in South America helps to depict a more complex paleobiogeographical panorama. Furthermore, a diplodocid from the Early Cretaceous (Late Berriasian–Valanginian) provides new insights into the survival of this group relative to the other forms of the clade, which mostly come from Upper Jurassic (Kimmeridgian–Tithonian) beds of Africa and North America.

The history of the three diplodocoid groups alternatively depicts a more complex or a very simple panorama. Carballido et al. [36] considered an origin of the clade by Oxfordian times. However, several paleogeographic reconstructions suggest that seafloor spreading around the Americas had initiated by early Bajocian times (175 Ma) [37], with abundant oceanic floor both in the Mexico Gulf and western Tethys. Furthermore, by the early Late Jurassic, a global transgression flooded most coasts, helping to isolate faunas [38]. In this context, it is very likely that, as previously expressed [11], North American (pre-Morrison) and Eastern African (pre-Tendaguru) histories were already vicariant by Callovian times. Thus, the three diplodocoid groups should have originated by Bajocian times.

Within Diplodocoidea, we know that rebbachisaurids were distributed after a long ghost lineage, in the Lower Cretaceous of western Europe [39-41], Africa [42,43], and South America [44-49], excluding up until now Asia and North America. The group was considered [36] as originating by Oxfordian times, or as discussed above, by Bajocian or Bathonian times. That contribution, thorough a DEC analysis, retrieves Rebbachisauridae as South American in origin, despite the Hauterivian age of Histriasaurus and the Barremian scapula from the Isle of Wight [41]. Furthermore, several authors [50-53] proposed that the absence of rebbachisaurids in the earliest strata of the Cretaceous in South America might be the result of regional extinction, taxonomic misidentification, the incompleteness of the fossil record, or some combination of these factors. In this context, rebbachisaurid teeth in the La Amarga Formation [48] support a long Cretaceous continuity, as expected previously [36]. Rebba-

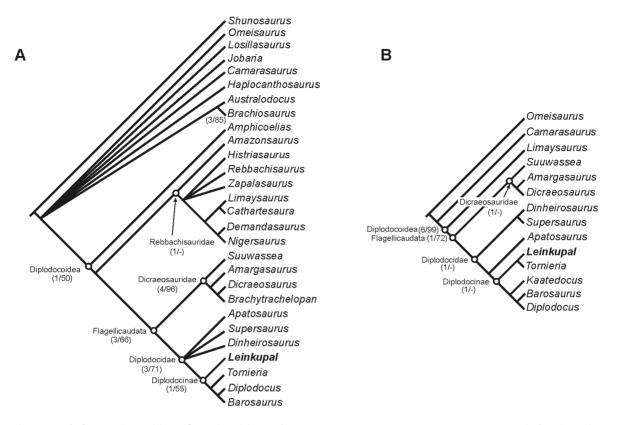


Figure 4. Phylogenetic position of *Leinkupal laticauda*, **gen. n. sp. n.** (A) Strict consensus tree recovered after the inclusion of *Leinkupal laticauda* in a published data matrix focused on Diplodocoidea relationships [21]. (B) Most parsimonious tree recovered after the inclusion of *Leinkupal laticauda* in another published data matrix focused on Diplodocidae relationships [22]. Support values (Bremer/Bootstrap) of principal nodes are in brackets.

doi:10.1371/journal.pone.0097128.g004

chisaurids attained a wide distribution, prior to the complete fragmentation of Pangea, with a later and perhaps rapid expansion to Africa, and from it to Europe during Barremian-Aptian times, probably across Apulia [52,54]. Differing from flagellicaudatans, rebbachisaurids reached a late diversity peak between Aptian and Turonian [55,44,46,56], when they became extinct along with carcharodontosaurid theropods [57].

Dicraeosaurids have a restricted record, including only the Upper Jurassic of North America [58], Africa [59], and South America [60], where they survived until the Early Cretaceous [61,62]. The presence of the basal *Suuvassea* in North America and its more related forms in Gondwana indicates an early origin, no later than Bathonian, for the group. The clade appeared prior to the separation of Laurasia and Gondwana, and the representatives developed their peculiarities in the context of their vicariant evolution. On the other hand, the sister group relationships between the Upper Jurassic African *Dicraeosaurus*, living in the north with respect to the Central Gondwanan Desert, and *Brachytrachelopan*, living in the south with respect to the desert, suggest that these forms had no problems in crossing this extensive region.

Diplodocids are much better-known, mainly represented up to now by an essentially Kimmeridgian-Tithonian group with no survival in the Cretaceous after a global extinction proposed for the Jurassic/Cretaceous boundary, along with several other sauropod lineages [13,14]. However, a few remains were used as evidence to demonstrate the survival of the clade into the Early Cretaceous. This includes a partial right ilium from Spain [63], a metacarpal from Bexhill, East Sussex [64], a skid-like chevron from the Isle of Wight [65,66], and a caudal vertebra from China [34]. All these materials were the focus of discussion [12,32,34], and the conclusion is that none of them can be confidently attributed to a diplodocoid sauropod.

In this context, the discovery of *Leinkupal laticauda* in rocks belonging to the Early Cretaceous of South America represents not only the first certain diplodocid for any Cretaceous locality, but also the first for South America at any time. The new record demonstrates that although all diplodocoids originated during Middle Jurassic times, probably around Bajocian or Bathonian times, diplodocids thrived in Late Jurassic times and survived in southern continents until the Early Cretaceous. Dicraeosaurids thrived during Late Jurassic and Early Cretaceous times, and rebbachisaurids only thrived during the early Late Cretaceous, the former in western Laurasia and the latter on southern continents.

Carballido et al. [36] proposed that the main neosauropod clades should have originated only by the late Mid Jurassic, but because the Middle and Upper Jurassic was times of maximum marine transgressions[67], a passage for broad movements of terrestrial tetrapods only existed earlier or later. Though Remes [11] considered that most Gondwanan diplodocoids were less derived in morphology, suggesting a southern origin for the group, this is not true for any member of the flagellicaudatan clade. More accurately, all diplodocoid basal forms show a peculiar global distribution (as Remes considers as a second hypothetical option), suggesting high dispersive capabilities through wide distances and varied environments, including deserts. In this context, it is highly possible that rebbachisaurids never entered North America or became extinct prior to the depositation of the Morrison Formation, and dicraeosaurids never entered Europe. This is in agreement with observations of other widespread Mid-Jurassic to Early Cretaceous tetrapods with sister groups at any side of the desert that obviously were not severely affected by such environment, such as the 'elaphrosaurs', ceratosaurids, basal tetanurans [68], and basal eusauropods [69].

However, other groups seem to show different consequences concerning the existence of physical barriers. A recent DEC (Dispersal Extinction Cladogenesis) study of the well-known Cañadón Asfalto Basin [70] for ancestral reconstructions demonstrated the existence of remarkable southern provincialism in 11 out of 15 taxa. Though the early regionalization of Gondwana was already explored by Bonaparte [38] and the environmental causes (Central Gondwanan Desert; magmatic fields) acting as barriers were observed by several authors [57,71,69], discoveries during the last decade [72] permitted the addition of abundant fossil evidence to support the hypothesis that the differentiation was at least present since late Early Jurassic times, before the effective Pangean breakup, supporting the action of environmental barriers. This is probably related to a preference for the wet-dry biome marked by Jurassic plant groups with a Pangean distribution but closest peri-Antarctic affinities [72]. Furthermore, several originally Pangean groups radiated in Gondwanan localities after the opening of the Hispanic corridor, including cypresses [72], heterodontosaurid ornithischians [73], basal sphenodontids [74], local dryolestoids, gondwanatheres, some triconodont groups (e.g., Condorodon - Tendagurodon), but not others (Volaticotherium Argentoconodon) [75], and Henosferidae mammals [76], to cite a few.

The phylogenetic position of *Leinkupal* situates this form not only within Diplodocidae but among diplodocines, a clade that excludes *Apatosaurus*. In this context, the diplodocines must have radiated worldwide no later than the Middle Jurassic, pushing the origin of Diplodocoidea to an early point during the Middle Jurassic or even earlier.

On the other hand, a late arrival of diplodocids to South America could be only explained by its presence in Africa since early to mid-Jurassic times, and no later, when all continental passes were shut. Though a land corridor was available from North America and Iberia by Late Jurassic times, the connection to Africa was via Apulia [55,53]. This suggests the early dispersal model as the only way to explain this paleobiogeographic scenario.

Conclusions

Though represented by fragmentary material, *Leinkupal laticauda* from Early Cretaceous strata of Argentina suggests that the supposed extinction of the Diplodocidae at the Jurassic/Cretaceous boundary didn't occur globally, but that the clade survived in South America at least during part of the Early Cretaceous. This was alongside the other two major diplodocoid clades, plus abundant macronarian clades, an extremely rich association not recorded before. The analysis of the Bajada Colorada fauna shows that diplodocoids were diverse and abundant in the Lower

References

- Marsh OC (1878) Principal characters of American Jurassic dinosaurs, Part I. American Journal of Science (Series 3) 16: 411–416.
- Osborn HF (1899) A skeleton of *Diplodocus*. Memoirs of the American Museum of Natural History 5: 191–214.
- Hatcher JB (1901) Diplodocus (Marsh): its osteology, taxonomy, and probable habits, with a restoration of the skeleton. Memoirs of the Carnegie Museum 1: 1–63.
- Holland WJ (1906) The osteology of *Diplodocus* Marsh. Memoirs of the Carnegie Museum 2: 225–264.
- Marsh OC (1877) Notice of some new dinosaurian reptiles from the Jurassic Formation. American Journal of Science (Series 3) 14: 514–516.

Cretaceous of Patagonia. Whereas flagellicaudatans are recorded in the Early Cretaceous, their sister-group, the Rebbachisauridae, succeeded during the early Late Cretaceous, after the extinction of the former, suggesting some degree of ecological replacement.

The phylogenetic analysis suggests a closer relationship of *Leinkupal* to the African *Tomieria*, showing a widespread and early distribution of diplodocids in South America or, alternatively, a colonization of South America from Africa by the Jurassic/ Cretaceous boundary. The position of *Leinkupal* as a derived diplodocine sauropod pushes the origin of Diplodocoidea to the early Middle Jurassic or potentially even earlier.

Diplodocids are the most emblematic sauropod dinosaurs. The recognition of a member of this clade in Argentina augments the list of known sauropod clades for this country, thus representing an extremely rich portrait of sauropod evolution.

Supporting Information

Figure S1 Images of the fossil quarry where the remains assigned *Leinkupal laticauda* were recovered. (TIF)

 Table S1
 Vertebral measurements of Leinkupal laticauda.

 (DOC)
 (DOC)

Text S1 Information concerning terminal taxa, character list and data matrix used in phylogenetic analysis. (DOC)

Text S2 List of synapomorphies.

Dataset S1 Data matrix 1 (Modified from [10]). (NEX)

Dataset S2 Data matrix 2 (Modified from [21]). (NEX)

Acknowledgments

We thank Mr. A. Taux and Mr. B. Núñez, for kindly allowing us to enter their property and F. Gianechini, A. Otero, G. Lio, A. Moreti, J. Pazo, F. Endres, E. Gomez, and J.P. Garderes for collaboration in fieldworks. M. Ripoll, M. Soto, A. Moretti and M. Negrón are acknowledged for their skillfull preparation of the specimen and J. González for the technical illustrations. We thank P. Mannion, J. Whitlock and editor A. Farke for their detailed reviews of this manuscript. We acknowledge the Secretaría Cultura Neuquén, who provided authorizations for fieldworks, and Municipalidad de Villa El Chocón and Fundación Azara for logistical support.

Author Contributions

Conceived and designed the experiments: PAG SA JIC AH. Performed the experiments: PAG SA JIC AH. Analyzed the data: PAG SA JIC AH. Contributed reagents/materials/analysis tools: PAG SA JIC AH. Wrote the paper: PAG SA JIC AH.

- Riggs ES (1903) Structure and relationships of opisthocoelian dinosaurs. Part I: Apatosaurus Marsh. Field Columbian Museum Geological Series 2: 165–196.
- Holland WJ (1915) A new species of *Apatosaurus*. Annals of the Carnegie Museum 10: 143–145.
- Gilmore CW (1936) Osteology of *Apatosaurus*: with special reference to specimens in the Carnegie Museum. Memoirs of the Carnegie Museum 11: 175–300.
- Berman DS, McIntosh JS (1978) Skull and relationships of the Upper Jurassic sauropod Apatosaurus (Reptilia, Saurischia). Carnegie Museum Bulletin 8: 1–35.
- Whitlock JA (2011) A phylogenetic analysis of Diplodocoidea (Saurischia: Sauropoda). Zoological Journal of the Linnean Society 161: 872–915.

- Remes K (2006) Revision of the Tendaguru sauropod dinosaur *Tornieria africana* (Fraas) and its relevance for sauropod paleobiogeography. Journal of Vertebrate Paleontology 26: 651–669.
- Whitlock JA, D'emic MD, Wilson JA (2011) Cretaceous diplodocids in Asia? Reevaluating the phylogenetic affinities of a fragmentary specimen. Palaeontology 54: 351–364.
- Barrett PM, Upchurch P (2005) Sauropodomorph diversity through time: paleoecological and macroevolutionary implications. In: Curry-Rogers KA, Wilson JA, editors. The sauropods: evolution and paleobiology. \Berkeley and Los Angeles: University of California Press. pp. 125–152.
- Upchurch P, Barrett PM (2005) A phylogenetic perspective on sauropod diversity. In: Curry-Rogers KA, Wilson JA, editors. The sauropods: evolution and paleobiology. Berkeley and Los Angeles: University of California Press. pp. 104–124.
- Markwick PJ (1998) Fossil crocodilians as indicators of Late Cretaceous and Cenozoic climates: implications for using palaeontological data in reconstructing palaeoclimate. Palaeogeography, Palaeoclimatology, Palaeoecology 137: 205– 271.
- Mannion PD, Upchurch P (2010) Completeness metrics and the quality of the sauropodomorph fossil record through geological and historical time. Paleobiology 36: 283–302.
- Mannion PD, Upchurch P, Carrano MT, Barrett PM (2011) Testing the effect of the rock record on diversity: a multidisciplinary approach to elucidating the generic richness of sauropodomorph dinosaurs through time. Biological Reviews 86: 157–181.
- Leanza HA, Apesteguía S, Novas FE, De la Fuente MS (2004) Cretaceous terrestrial beds from the Neuquén Basin (Argentina) and their tetrapod assemblages. Cretaceous Research 25: 1–96.
- Salgado L, Coria RA (2005) Sauropods of Patagonia: Systematic update and notes on global sauropod evolution. In: Tidwell E, Carpenter K, editors. Thunder-Lizards. The sauropodomorph dinosaurs. Bloomington and Indianopolis: Indiana University Press. pp. 430–453.
 Salgado L, Bonaparte JF (2007) Sauropodomorpha. In: Gasparini Z, Salgado L,
- Salgado L, Bonaparte JF (2007) Sauropodomorpha. In: Gasparini Z, Salgado L, Coria RA, editors. Patagonian Mesozoic reptiles. Bloomington and Indianapolis: Indiana University Press. pp. 188–228.
- Mannion PD, Upchurch P, Mateus O, Barnes R, Jones MEH (2012) New information on the anatomy and systematic position of *Dinheirosaurus lourinhanensis* (Sauropoda: Diplodocoidea) from the Late Jurassic of Portugal, with a review of European diplodocoids. Journal of Systematic Palaeontology 10: 521–551.
- Tschopp E, Mateus O (2012) The skull and neck of a new flagellicaudatan sauropod from the Morrison Formation and its implication for the evolution and ontogeny of diplodocid dinosaurs. Journal of Systematic Palaeontology 11: 853– 888.
- Goloboff PA, Farris JS, Nixon K (2008) TNT, a free program for phylogenetic analysis. Cladistics 24: 774–786.
- 24. Bremer K (1994) Branch support and tree stability. Cladistics 10: 295-304.
- Leanza HA, Hugo CA (1997) Hoja Geológica 3969-III Picún Leufú, provincias del Neuquén y Río Negro. Instituto de Geología y Recursos Naturales. SEGEMAR. Boletín 218: 1–135.
- Leanza HA (1999) The Jurassic and Cretaceous terrestrial beds from Southern Neuquen Basin, Argentina. Field Guide. Instituto Superior de Correlación Geológica. INSUGEO. Serie Miscelánea 4: 1–30.
- Foucault JE, Vaillard LC, Viñes RF (1987) Estratigrafía de las unidades aflorantes a lo largo del curso inferior del río Limay, provincias del Neuquén y Río Negro. 10°Congreso Geológico Argentino. Actas 1: 139–142.
- Lull RS (1919) The sauropod dinosaur *Barosaurus* Marsh. Memoirs of the Connecticut Academy of Arts and Sciences, 6: 1–42.
- Jensen JA (1985) Three new sauropod dinosaurs from the Upper Jurassic of Colorado. Great Basin Naturalist 45: 697–709.
- Lovelace DM, Hartman SA, Wahl WR (2008) Morphology of a specimen of Supersaurus (Dinosauria, Sauropoda) from the Morrison Formation of Wyoming, and a re-evaluation of diplodocid phylogeny. Arquivos Do Museu Nacional, Rio De Janeiro 65: 527–544.
- McIntosh JS (2005) The genus *Barosaurus* Marsh (Sauropoda, Diplodocidae). In: Tidwell E, Carpenter K, editors. Thunder-Lizards. The Sauropodomorph Dinosaurs. Bloomington and Indianopolis: Indiana University Press. pp. 38–77.
- Taylor MP, Naish D (2005) The phylogenetic taxonomy of Diplodocoidea (Dinosauria: Sauropoda). PaleoBios 25: 1–7.
- Gabunia LK, Mchedlidze G, Chkhikvadze VM, Lucas SG (1998) Jurassic sauropod dinosaur from the Republic of Georgia. Journal of Vertebrate Paleontology 18: 233–236.
- Upchurch P, Mannion PD (2009) The first diplodocid from Asia and its implications for the evolutionary history of sauropod dinosaurs. Palaeontology 52: 1195–1207.
- Janensch W (1922) Das Handskelett von Gigantosaurus robustus und Brachiosaurus brancai aus den Tendaguru-Schichten Deutsch-Ostafrikas. Centralblatt für Mineralogie, Geologie und Paläontologie 15: 464–480.
- Carballido JL, Salgado L, Pol D, Canudo JI, Garrido A (2012) A new basal rebbachisaurid (Sauropoda, Diplodocoidea) from the Early Cretaceous of the Neuquén Basin, evolution and biogeography of the group. Historical Biology 24: 631–654.
- Golonka J, Edrich ME, Ford D, Pauken RB, Bocharova NY, et al. (1996) Jurassic paleogeographic maps of the world. In Morales M, editor. The Continental Jurassic. Flagstaff: Museum of Northern Arizona. pp. 1–5.

- Bonaparte JF (1986) History of the terrestrial Cretaceous vertebrates of Gondwana. 4°Congreso Argentino de Paleontología y Bioestratigrafia, Actas 4: 63–95.
- Dalla Vecchia FM (1998) Remains of Sauropoda (Reptilia, Saurischia) in the Lower Cretaceous (Upper Hauterivian/Lower Barremian) Limestones of SW Istria (Croatia). Geologia Croatica 51: 105–134.
- Pereda Suberbiola X, Torcida FernándezBaldor F, Izquierdo LA, Huerta P, Montero D, et al. (2003) First rebbachisaurid dinosaur (Sauropoda, Diplodocoidea) from the early Cretaceous of Spain: palaeobiogeographical implications. Bull Soc Geol France 174: 471–479.
- Mannion PD (2009) A rebbachisaurid sauropod from the Lower Cretaceous of the Isle of Wight, England. Cretaceous Research 30: 521–526.
- Lavocat R (1954) Sur les dinosauriens du Continental Intercalaire des Kem-Kem de la Daoura. Comptes Rendus de la Dix-Neuvie'me Session, Congrés Géologique International, Alger 21: 65–68.
- Sereno PC, Beck AL, Dutheil DB, Larsson HCE, Lyon GH, et al. (1999) Cretaceous sauropods from the Sahara and the uneven rate of skeletal evolution among dinosaurs. Science 286: 1342–1347.
- Calvo JO, Salgado L (1995) *Rebbachisaurus tessonei* sp. nov. a new Sauropoda form the Albian–Cenomanian of Argentina, new evidence on the origin of the diplodocidae. Ameghiniana 11: 13–33.
- Bonaparte JF (1996) Cretaceous Tetrapods of Argentina. In: Pfeil F, Arratia G, editors. Contributions of southern South America to Vertebrate Palaeontology. Münchner Geowissenschaftliche Abhandlungen. Munich: Reihe A, Geologie und Paläontologie 30. pp. 73–130.
- Gallina PA, Apesteguía S (2005) Cathartesaura anaerobica gen. et sp. nov., a new rebbachisaurid (Dinosauria, Sauropoda) from the Huincul Formation (Upper Cretaceous), Río Negro, Argentina. Revista del Museo Argentino de Ciencias Naturales 7: 153–166.
- Salgado L, De Souza Carvalho I, Garrido AC (2006) *Zapalasaurus bonapartei*, un nuevo dinosaurio saurópodo de La Formación La Amarga (Cretácico Inferior), noroeste de Patagonia, Provincia de Neuquén, Argentina. Geobios 39: 695–707.
- Apesteguía S (2007) The sauropod diversity of the La Amarga Formation (Barremian), Neuquén (Argentina). Cretaceous Research 12: 533–546.
- 49. Haluza A, Canale JI, Otero A, Pérez LM, Scanferla CA (2012) Changes in vertebral laminae across the cervicodorsal transition of a well-preserved rebbachisaurid (Dinosauria, Sauropoda) from the Cenomanian of Patagonia, Argentina. Journal of Vertebrate Paleontology 32: 219–224.
- 50. Canudo JI, Salgado L (2003) Los dinosaurios del neocomiense (cretácico inferior) de la península ibérica y gondwana occidental: implicaciones biogeográficas. In: Pérez-Lorente F, editor. Dinosaurios y otros reptiles mesozoicos en España. Ciencias de la Tierra 26: 251–268.
- Carvalho IDS, Avilla DSL, Salgado L (2003) Amazonsaurus maranhensis gen. et sp. nov. (Sauropoda, Diplodocoidea) from the Lower Cretaceous (Aptian–Albian) of Brazil. Cretaceous Research 24: 697–713.
- Canudo JI, Barco JL, Pereda Suberbiola X, Ruiz-Omenaca JI, Salgado L, et al. (2009) What Iberian dinosaurs reveal about the bridge said to exist between Gondwana and Laurasia in the Early Cretaceous. Bull Soc Géol France 180: 5– 11.
- Ibiricu LM, Casal GA, Lamanna MC, Martínez RD, Harris JD, et al. (2012) The southernmost records of Rebbachisauridae (Sauropoda: Diplodocoidea), from early Late Cretaceous deposits in central Patagonia. Cretaceous Research 34: 220–232.
- Csontos L, Vörös A (2004) Mesozoic plate tectonic reconstruction of the Carpathian región. Palaeogeography, Palaeoclimatology, Palaeoecology 210: 1– 56.
- Nopcsa F (1902) Notizen über cretacische Dinosaurier. Sitzungsberichte Der Gesellschaft Naturforschender Freunde Zu Berlin 111: 93–114.
- Carballido JL, Garrido AC, Canudo JI, Salgado L (2010) Redescription of Rayososaurus agrioensis Bonaparte (Sauropoda, Diplodocoidea), a rebbachisaurid from the early Late Cretaceous of Neuquén. Geobios 43: 493–502.
- 57. Apesteguía S (2002) Successional structure in continental tetrapod faunas from Argentina along the Cretaceous. Boletim do 6° Simpósio sobre o Cretáceo do Brasil - 2° Simposio sobre el Cretácico de América del Sur. Abstracts. pp. 135– 141.
- Harris JD (2006) The significance of *Suuvassea emilieae* (Dinosauria: Sauropoda) for flagellicaudatan intrarelationships and evolution. Journal of Systematic Palaeontology 4: 185–198.
- Janensch W (1914) Übersicht über die Wirbeltierfauna der Tendaguruschichten, nebst einer kurzen Charakterisierung der neu aufgeführten Arten von Sauropoden. Archiv für Biontologie 3: 81–110.
- Rauhut OWM, Remes K, Fechner R, Cladera G, Puerta P (2005). Discovery of a short-necked sauropod dinosaur from the Late Jurassic of Patagonia. Nature 435: 670–672.
- Salgado L, Bonaparte JF (1991) Un nuevo sauropodo Dicraeosauridae, *Amargasaurus cazaui* gen. et sp. nov., de la Formacion La Amarga, Neocomiano de la Provincia del Neuquen, Argentina. Ameghiniana 28: 333–346.
- Coria RA, Currie PJ, Koppelhus E, Braun A, Cerda I (2010) First record of a Valanginian (Early Cretaceous) dinosaur association from South America. Journal of Vertebrate Paleontology 30: 75A.
- RoyoTorres R, Cobos A (2004) Estudio sistemático de un ilion de Sauropoda del yacimiento Pino de Jarque 2 en Riodeva (Teruel). Geo Temas 6: 59–62.
- Anonymous (2005) Bexhill's largest dinosaur. Wealden News: Newsletter of Wealden Geology 6: 1–2.

- Charig AJ (1980) A diplodocid sauropod from the Lower Cretaceous of England. In Jacobs LL, editor. Aspects of vertebrate history, essays in honour of E. H. Colbert. Flagstaff: Museum of Northern Arizona Press. pp. 231–244.
- Naish D, Martill DM (2007) Dinosaurs of Great Britain and the role of the Geological Society of London in their discovery: basal Dinosauria and Saurischia. Journal of the Geological Society 164: 493–510.
- Ford D, Golonka J (2003) Phanerozoic paleogeography, paleoenvironment and lithofacies maps of the circum-Atlantic margins. Marine and Petroleum Geology 20: 249–285.
- Pol D, Rauhut OWM (2012) A Middle Jurassic abelisaurid from Patagonia and the early diversification of theropod dinosaurs. Proc. R. Soc. B 279: 3170–3175.
- Remes K, Ortega F, Fierro I, Joger U,Kosma R, et al. (2009) A new basal sauropod dinosaur from the Middle Jurassic of Niger and the early evolution of Sauropoda. PLoS ONE 4(9): e6924.
- Pol D, Carballido JL, Rauhut O, Rougier G, Sterli J (2013) Biogeographic distribution patterns of tetrapods during the Jurassic: new information from the Cañadón Asfalto Basin, Patagonia, Argentina. Journal of Vertebrate Paleontology 33: 192A.

- Romano PS, Azevedo SAK (2006) Are extant podocnemidid turtles relicts of a wide spread Cretaceous ancestor? South Am J Herpetol 1:175–184.
- Wilf P, Cuneo NR, Escapa IH, Pol D, Woodburne MO (2013) Splendid and seldom isolated: The Paleobiogeography of Patagonia. Annu Rev Earth Planet Sci 41: 561–603.
- Pol D, Rauhut OWM, Becerra M (2011) A Middle Jurassic heterodontosaurid dinosaur from Patagonia and the evolution of heterodontosaurids. Naturwissenschaften 98: 369–79.
- 74. Apesteguía S, Gómez RO, Rougier GW (2012) A basal sphenodontian (Lepidosauria) from the Jurassic of Patagonia: new insights on the phylogeny and biogeography of Gondwanan rhynchocephalians. Zoological Journal of the Linnean Society 166: 342–360.
- Gaetano L, Rougier GW (2012) First amphilestid from South America: A molariform from the Jurassic Cañadón Asfalto Formation, Patagonia, Argentina. J Mammal Evol 19: 235–248.
- Rougier GW, Martinelli A, Forasiepi A, Novacek MJ (2007) New Jurassic mammals from Patagonia, Argentina: A reappraisal of australosphenidan morphology and interrelationships. American Museum Novitiates 3566: 1–54.